# **BURROW MINI-SQUARE WALL LIGHT**

# BRW-MN-S-WL





IP65 (€ IK06

YYZ Burrow mini wall light uses COB high performance LED Chips to deliver glare free illumination to the floor. Tempered glass diffuser optic aids in wide distribution of light with in-built driver facilitating easy installation. Option of remote mounted driver available on request. Application areas include indoor/outdoor landscapes etc.



#### **FEATURES**

HOUSING Die-cast aluminum

Grey, Silver, Black, Graphite, White and Custom FINISH

2W,4W RATED POWER

WORKING VOLTAGE 12V DC, 24V DC, 240V AC

MOUNTING Wall recessed L80 B50, 50, 000hrs LAMP LIFE

DIMENSIONS 95x95mm -30° C - +50° C OPERATION TEMP **DIFFUSER** Clear tempered glass



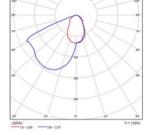




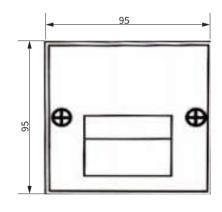
#### **ELECTRICAL DATA**

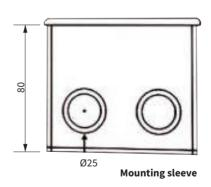
RATED POWER 2W,4W 3000K, 4000K COLORS

CRI 80 LUMEN OUTPUT 35lm/W SDCM SDCM3



## **DIMENSION**





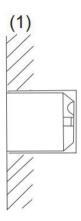
#### **ORDERING LOGIC**

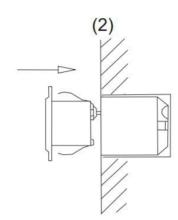
PRODUCT	WATTAGE			COLOR TEMPERATURE		CONTROL	FINISH		
BRW-MN-S-WL	2	-	2W	(CT30)	3000K	ND - Non Dimmable	GR	-	Grey
	4	-	4W	(CT40)	4000K		SL	-	Silver
				(CTXX)	Custom		BK	-	Black
							GP	-	Graphite
							WH	-	White
								-	Custom
Sample: BRW-MN-S-WL - 2 - CT30 - ND - GR									

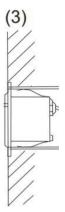
# BURROW MINI WALL LIGHT INSTALLATION MANUAL BRW-MN-S-WL



## **INSTALLATION INSTRUCTION**







- 1. Suitable sized holes shall be drilled at the mounting location of the fixture, The back box shall be mounted as shown above using the mortar, such that the edge of the box is flush with the wall as indicated.
- 2. Connect the Luminaire cable to the power provision, leaving sufficient length of cable for future maintenance.
- 3. Secure the luminaire to the back box and energise.