BURROW MINI-ROUND WALL LIGHT

BRW-MN-R-WL





IP65 (€ IK06

YYZ Burrow mini wall light uses COB high performance LED Chips to deliver glare free illumination to the floor. Tempered glass diffuser optic aids in wide distribution of light with in-built driver facilitating easy installation. Option of remote mounted driver available on request. Application areas include indoor/outdoorlandscapes etc.

FEATURES

HOUSING Die-cast aluminum FINISH Grey, Silver, Black

RATED POWER 2W, 4W

WORKING VOLTAGE 12V DC, 24V DC, 240V AC

MOUNTING Wall recessed

LAMP LIFE L80 B50, 50, 000hrs

DIMENSIONS Ø95x100mm

OPERATION TEMP -30° C - +50° C

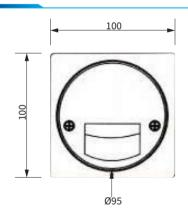
DIFFUSER Clear tempered glass

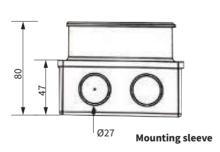
ELECTRICAL DATA

RATED POWER 2W , 4W COLORS 3000K , 4000K

CRI 80 LUMEN OUTPUT 35lm/W SDCM SDCM3

DIMENSION





ORDERING LOGIC

PRODUCT WAT	TAGE	COLOR TEMPERATURE		CONTROL	FINISH		
BRW-MN-R-WL 2 -	2W	(CT30)	3000K	ND - Non Dimmable	GR	-	Grey
4 -	4W	(CT40)	4000K		SL	-	Silver
		(CTXX)	Custom		BK	-	Black

Sample: BRW-MN-R-WL - 2 - CT30 - ND - GR

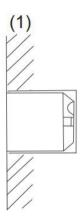


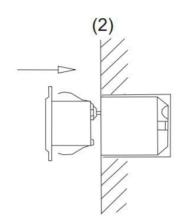


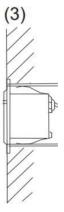
BURROW MINI WALL LIGHT INSTALLATION MANUAL BRW-MN-R-WL



INSTALLATION INSTRUCTION







- 1. Suitable sized holes shall be drilled at the mounting location of the fixture, The back box shall be mounted as shown above using the mortar, such that the edge of the box is flush with the wall as indicated.
- 2. Connect the Luminaire cable to the power provision, leaving sufficient length of cable for future maintenance.
- 3. Secure the luminaire to the back box and energise.