LINEAR WALLWASHER SERIES



LWW MINI PLUS- RGB/RGBW/RGBA

YYZ LWW Mini Plus series is a new solution of large-scale high brightness architectural illumination like facade, bridge, retail and hospitality applications. This IP66 rated fixture is with AC line input, high performance linear luminaire for washing or grazing exterior facades. It is equipped with high-brightness LEDs, it offers impressive wall-washing and signage illumination. Available in multiple optic designs, this series can use a combination of color and beam angles to support a variety of architecture applications.



CREE / NICHIA LED Quality

100-277 VAC Working Voltage

9W, 18W, 27W, 36W Rated power

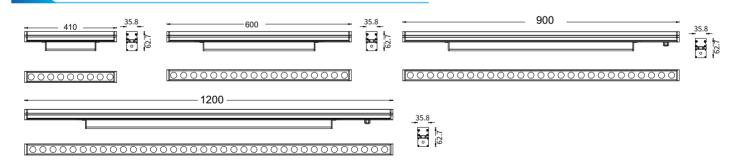
FEATURES

FINISH	6063 High density aluminum	
WORKING VOLTAGE	100-277 Vac	
RATED POWER	9/18/27/36W	
BEAM ANGLE	15°, 20°, 30°, 50°. 10°x55°	
AVAILABLE LENGTH	410mm, 600mm, 900mm, 1200mm	_
MOUNTING	Surface mounting	f
OPTIC	Clear tempered glass	_
DIMENSIONS	410, 600, 900, 1200(L) x 35.8(B) x 62.7(H)	V
OPERATING TEMP	-40° C - +50° C	_
STORAGE TEMP	-40° C - +85° C	W
LAMP LIFE	50,000 hrs	
BODY COLOR	Black, Grey, White, Custom RAL	
CONTROL	DMX	

ELECTRICAL DATA

POWER CONSUMPTION	9/18/27/38W
SUPPLY VOLTAGE	100-277 Vac
COLORS	RGB, RGBW, RGBA
LUMEN	1400 lm/mtr

DIMENSION



ORDERING LOGIC

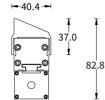
PRODUCT	POWER	0	PTIC		COL TEMPER			CONTI	ROL	VOLTAGE	FD	κτυ	RE LENGTH	BOI	OY COLOR	CUSTOM
LWW MINI PLUS 9	- 9W (410mm)	15	-	15°	(RGB)	RGB	DX	-	DMX	277 - 100-277VAC	410	-	410mm (9W)	BK	- BLACK	XX
18	8 - 18W (600mm)	20	-	20°	(RGBW)	RGBW					600	-	600mm (18W)	GR	- GRAY	
27	7 - 27W (900mm)	30	-	30°	(RGBA)	RGBA					900	-	900mm (27W)	WH	- WHITE	
36	6 - 36W (1200mm)	50	-	50°							1200	-	1200mm (36W)			
		10x55	- 10° x	55°												

Sample: LWW MINI PLUS - 9 - 15 - RGB - DX - 277 - 410 - BK - XX

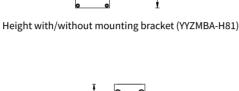
LWW MINI PLUS- RGB/RGBW/RGBA

ACCESSORIES





Item: YYZGLA-410/600/900/1200 Asymmetric anti-glare louver



60 0

Height with/without mounting bracket (YYZMBA-H81)

23



Item: YYZGLS-410/600/900/1200 Symmetric anti-glare louver

EXTENSION CABLE

On-Off, Triac

Item: YYZACF-300-3pin 3-pin 300mm female lead in cable to bare wire



1-10V, Dali



Item: YYZACF-300-3pin-US 3-pin 300mm female Power lead in cable (T-connector) to bare wire



Item: AC-LEADIN-T336 DLP Lead in T connector cable at the first fixture of the daisy chain. It combines the power and signal into a 6-pin male cable. (3-pin male end for Power, 6-pin male end for data, and 6 pin female end to the fixture)



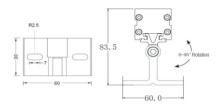
6-pin 2 meters male to female extension cable



Item: YYZENDCAPAC-3pin-M 3-pin cable male cable end cap



Item: YYZMBA-H81 Description: YYZMBA-H81 is an adjustable mounting option are used for applications that require angle adjustments. It can rotate up to 180 degree.



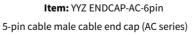


Item: YYZACL-010-3pin 3-pin 1 meters male to female extension cable



Item: YYZCF(Shield)-300-US 3-pin 300mm female data lead in cable (T-connector) to bare wire







Item: YYZACL-010-6pin-US 6-pin 1 meter male to female extension cable



LIGHTING



LWW MINI PLUS Series