CHAMAELEO HOTEL SERIES

смо но



IP20,44 (€

YYZ Chamaeleo Hotel series is not only an aesthetic designed downlight, but also release high quality light thanks to combination of a precision light beam lens and secondary reflector. The luminaires blend elegantly into the ceiling layout and embody the philosophy of "light instead of luminaires." Super modular design, round as well as square with adjustable and fixed options. In various wattages, YYZ Chamaeleo Hotel series is a great choice yo get a unified impression in one environment.



FEATURES

LED QUANTITY 1 Led FINISH White

WORKING CURRENT 250mA (9W), 350mA (13W)

RATED POWER 9/13W

RADIANCE ANGLE 15°, 24°, 38°, 55° 50,000 hrs LAMP LIFE MOUNTING Ceiling recessed

CONNECTION Indoor rated connections

DIMENSIONS 85 x 85 x 111.8mm, 71.2 x 71.2 x107.9mm

OPERATION TEMP -20° C - +50° C

On/Off, Phase, 1-10V, Dali CONTROL







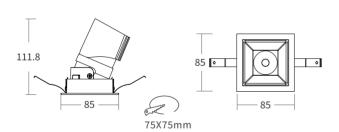
ELECTRICAL DATA

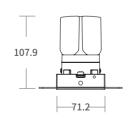
POWER CONSUMPTION 9/13W SUPPLY VOLTAGE 220-240V ac

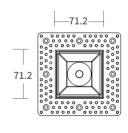
COLORS 2700K, 3000K, 4000K

80,90 CRI 80lm/W LUMEN

DIMENSIONS







O Market 75X75mm CMO HO-SQ01T

CMO HO-SQ01

ORDERING LOGIC

PRODUCT	WATTAGE	COLOR TEMPERATURE		CONTROL	CURRENT	BEAM ANGLE		CRI		FINISH	ACCESSORY		сиѕтом	
CMO HO-SQ01	9 - 9W	(CT27)	2700K	ND - ON/OFF	250 - 250mA(9W)	15	-	15°	80 -	80	WH - White	HC - H	oney Comb	XX
CMO HO-SQ01T	13 - 13W	(CT30)	3000K	PH - PHASE	350 - 350mA(13W)	24	-	24°	90 -	90		SL -	Soft Lens	
		(CT40)	4000K	AN - 1-10V		38	-	38°						
				DA - DALI		55	-	55°						

Sample: CMO HO-SQ01 -20 -CT27 - ND - 250 - 15 - 80 - WH - HC - XX



Soft Lens