



IP65 WATER PROOF ϵ

YYZ Vertex flex is designed to provide a very bright, crisp consistent and homogenized illumination that will accentuate any building, structure or artistic flourish. Using 84 high brightness surface mounted LEDs/meter, behind a first class eco-friendly UV-resistant PVC encapsulated flexible chamber material, it helps to provide bright, consistent traces of light in 10 shades of white, single colors of red, green and blue. The fixture consists of uniform and even lighting with no Led hotspot and has a transverse minimum diameter of 30cm. It is easy to be installed, can be cut and re connected with IP68 protected connector. Connectors at both ends offer ease of installation and is supplied in 5m standard rolls-or custom. Operating at 24V, the Vertex Flex features on-board constant-current drive topology, which ensures consistent brightness along the entire run, precise drive current, and long life expectancy. Dimming is achieved with YYZ's dimming compatible power supplies. Two power levels and two control types are also available.



FEATURES

LED QUANTITY 144 Leds / mtr

FINISH PVC Encapsulated flexible chamber material

WORKING VOLTAGE 24 Volts
RATED POWER 4.5W/ mtr
RADIANCE ANGLE 160°
LAMP LIFE 50000 hrs

MOUNTING Mounting clip / Chanel
CONNECTION Outdoor rated connections

 CUTTING INCREMENTS
 83.3mm (1Unit)

 DIMENSIONS
 10(H) x 10(W)

 OPERATION TEMP
 -20° C - +50° C

 STORAGE TEMP
 -20° C - +60° C

 WEIGHT
 0.140 kg/mtr

 CONTINUOUS LENGTH
 10mtr

DIMMING Non dim, Dali, 0-10V by power supply

144 LEDs / mtr





ELECTRICAL DATA

POWER CONSUMPTION 4.5W SUPPLY VOLTAGE 24 Volts

COLORS 2200K, 2700K, 3000K, 4000K, 5700K, Red, Green, Blue, Amber

CRI 80+ LEDS / 3.3FT 144

ORDERING LOGIC

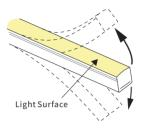
PRODUCT	BENDING	COLOR TE	MPARTURE	WATTAGE	FIXTUR	E LENGTH	MOUNTING	CONNECTION	CUSTOM
VERTEX FLEX Y23B - (VTF Y23B)	VB- VERTICAL	(CT22)	2200K	04.50 - 4.5W/Mtr	10 - 10M	tr	CLP - Clip	OC - Outdoor Connector	XX
		(CT27)	2700K		(####)	CUSTOM	CHL - Chanel		
		(CT30)	3000K						
		(CT40)	4000K						
		(CT57)	5700K						
		(CTBL)	BLUE						
		(CTRD)	RED						
		(CTGR)	GREEN						
		(CTAM)	AMBER						
		(####)	CUSTOM				(Connectors to	Supply on Order)	
					Campl	o. V/TE V22B	VD CT22 04 E0	10 - CLP - OC - XX	

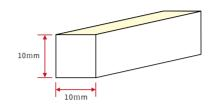
Sample: VTF Y23B - VB - CT22 - 04.50 - 10 - CLP - OC - XX



DIMENSION

Y23B-VB

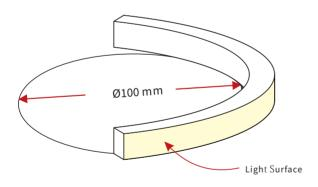




Note: Unless otherwise stated, the tolerance of the light is ± 0.3 mm.

BENDING DETAILS

Y23B-VB



 $The\ light can only\ be\ bent\ along\ the\ light\ surface.\ Do\ not\ bend\ smaller\ than\ allowed\ minimum\ bend\ diameter.$

TYPES OF CONNECTOR

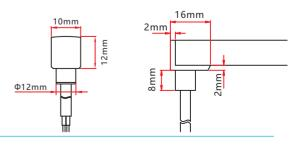
INJECTION-MOULDED CONNECTOR

Note: Unless otherwise stated, the tolerance of the connector is ± 0.5 mm.



INJECTION-MOULDED FRONT CONNECTOR (BOTTOM)

Connects light to power supply with pre-installed bottom feed cable IP40. Cable length available in 0.3m, 1m, 3m, 5m, 10m, 15m, 20m lengths.

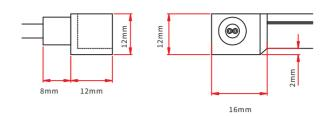






INJECTION-MOULDED FRONT CONNECTOR (SIDE)

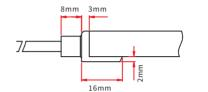
Connects light to power supply with pre-installed side feed cable, IP40. Cable length available in 0.3m, 1m, 3m, 5m, 10m, 15m, 20m lengths.





INJECTION-MOULDED FRONT CONNECTOR (END)

Connects light to power supply with pre-installed end feed cable, IP40. Cable length available in 0.3m, 1m, 3m, 5m, 10m, 15m, 20m lengths.

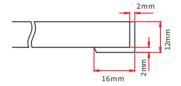






INJECTION-MOULDED END CAP

Pre-installed termination protection of the light, IP40.





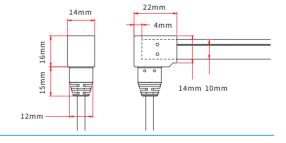
DUAL INJECTION-MOULDED CONNECTOR

Note: Unless otherwise stated, the tolerance of the connector is ± 0.5 mm.



DUAL INJECTION-MOULDED FRONT CONNECTOR (BOTTOM)

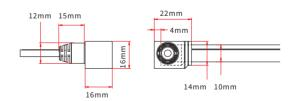
Connects light to power supply with pre-installed bottom feed cable, IP65. Cable length available in 0.3 m, 1 m, 3 m, 5 m, 10 m, 15 m, 20 m.





DUAL INJECTION-MOULDED FRONT CONNECTOR (SIDE)

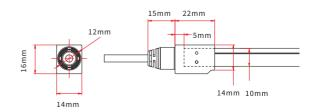
Connects light to power supply with pre-installed side feed cable, IP65. Cable length available in 0.3 m, 1 m, 3 m, 5 m, 10 m, 15 m, 20 m.





DUAL INJECTION-MOULDED FRONT CONNECTOR (TOP END)

Connects light to power supply with pre-installed end feed cable, IP65. Cable length available in 0.3m, 1m, 3m, 5m, 10m, 15m, 20m.

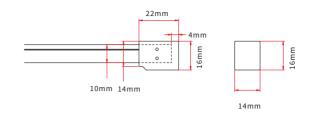






DUAL INJECTION-MOULDED END CAP

Pre-installed termination protection of the light, IP65.



SWIVEL CONNECTOR

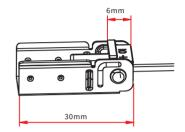
Note: Unless otherwise stated, the tolerance of the connector is $\pm 0.5 mm$.



SWIVEL FRONT CONNECTOR (TOP END)

Connects light to power supply, IP20. DIY connector. Cable available in 0.3m, 1m lengths.

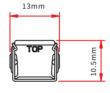






SWIVEL FRONT CONNECTOR (SIDE RIGHT/LEFT)

Connects light to power supply, IP20. DIY connector. Cable available in 0.3m, 1m lengths.

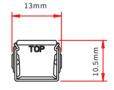






SWIVEL FRONT CONNECTOR (bottom)

Connects light to power supply, IP20. DIY connector. Cable available in 0.3m, 1m lengths.







SWIVEL END CAP

Termination protection of the light, IP20 DIY connector.





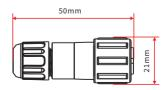
MALE & FEMALE CONNECTOR

Note: Unless otherwise stated, the tolerance is $\pm 2\,\text{mm}$.



MALE & FEMALE CONNECTOR

For plug and play cable junction, DIY or Pre-installed connector, IP68



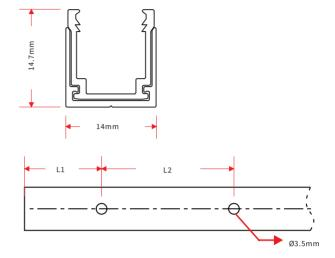


MOUNTING PROFILE

PLASTIC & ALUMINUM COMBINATION PROFILE



Note: Unless otherwise stated, the tolerance of the profile is ± 0.5 mm.



Model	W*H(mm)	Standard Length (mm)	L1 (mm)	L2 (mm)	Screw Hole (mm)	Hole Number	For Product
F23 - PA/PL	14*14.7	35	17.5	/	Ø3.5	1	F23
		500	50	200	Ø3.5	3	F23
		1000	100	200	Ø3.5	5	F23
		2000	100	200	Ø3.5	10	F23